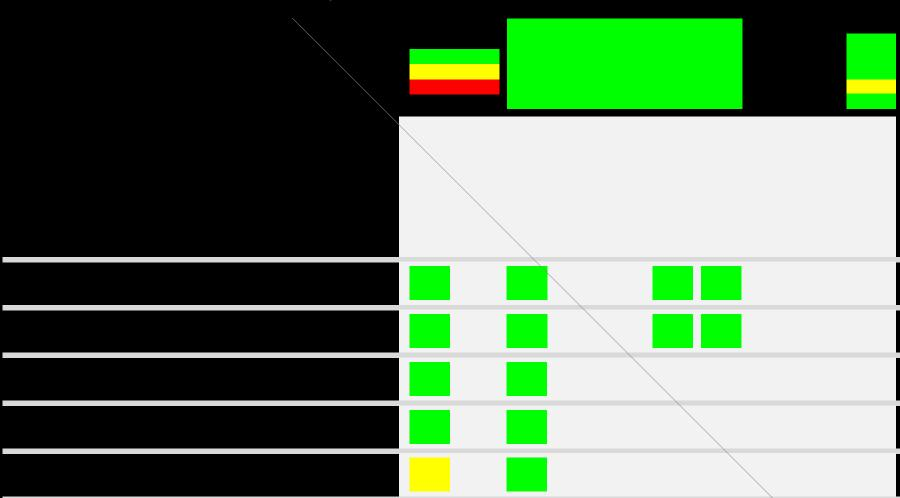





July 2013 Balanced ScorecardOverall Perspective



July 2013 Balanced ScorecardBudget Perspective







July 2013 OSM Project Management Cost Report


2012 Bond Program Detail

Project Name	Original Project Budget	Project Budget Changes	Current Budget	Project Estimate At Completion	Forecasted Over/(Under)
2012 Bond Program	93,181,361	(2,255,540)	90,925,821	66,818,600	(24,107,221)
Program Admin	15,117,566		15,117,563	13,818,600	

July 2013 8

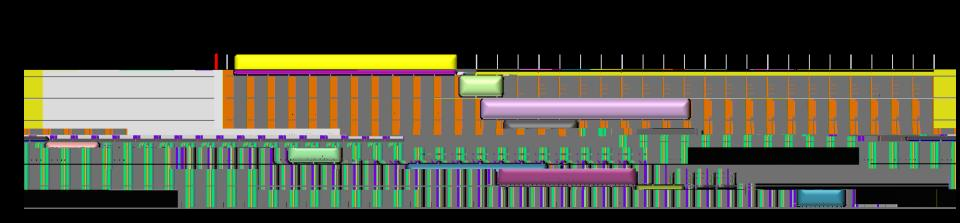


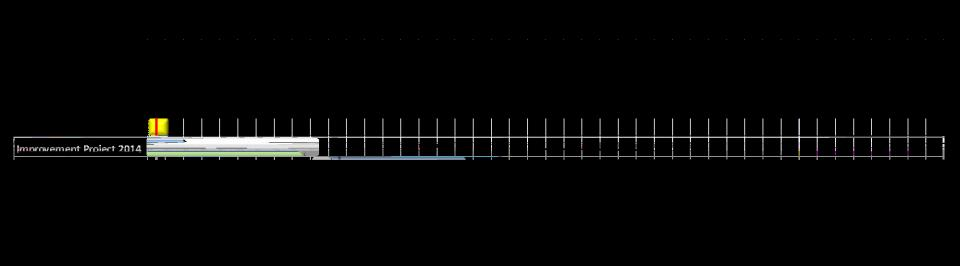
July 2013 Balanced ScorecardSchedule Perspective



9









July 2013 13







14











Project Description

Project Duration	1533 Days
Project Calendar Days Elapsed	101 Days
Project Calendar Days Remaining	1426 Days
Percent Project Completed	7%
Project To Complete On Schedule	Yes

PreDesign	72%
Master Planning	0%
Design	0%
Bid/Award	



Project Description

Project Duration	1471 Days
Project Calendar Days Elapsed	15 Days
Project Calendar Days Remaining	1456 Days
Percent Project Completed	1%
Project To Complete On Schedule	Yes

PreDesign	3%
MasterPlanning	



Improvement Project 2013

Project Description

Comments

Schedule

Project Duration	302 Days
Project Calendar Days Elapsed	251 Days
Project Calendar Days Remaining	51 Days
Percent Project Completed	83%
Project TcComplete On Schedule	Yes

PreDesign	100%
Design	100%
Construction Bid/Award	100%
Construction	33%



Improvement Project 2014

Project Description

Comments

Schedule



Project Duration	460 Days
Project Calendar Days Elapsed	44 Days
Project Calendar Days Remaining	416 Days
Percent Project Completed	10%
Project TcComplete On Schedule	Yes

PreDesign	56%
Design	0%
Construction Bid/Award	0%
Construction	0%



Project Description

Project Duration	226 Days
Project Calendar Days Elapsed	160 Days
Project Calendar Days	

